

The 49th Annual Scientific Meeting

of the Australasian Division of the International Academy of Pathology

Brochure & Registration Form

Keynote Speakers

GASTROINTESTINAL (UPPER) Professor Gregory Y. Lauwers

Senior Member in Anatomic Pathology at Moffitt Cancer Centre,

Director of Gastrointestinal Pathology, Professor of Oncologic Sciences, Pathology and Cell Biology at the University of South Florida, USA

CYTOPATHOLOGY & PATHOLOGY EDUCATION A/Professor Min En Nga

Associate Professor, Department of Pathology, Yong Loo Lin School of Medicine, National University of Singapore and Senior Consultant, Department of Pathology, National University Hospital, Singapore

DIGITAL & SALIVARY GLAND PATHOLOGY Professor Joaquín J. García

Professor of Laboratory Medicine and Pathology, Chair of Anatomic Pathology, Mayo Clinic Rochester, Rochester, Minnesota, USA

Speakers

VINCENT MCGOVERN MEMORIAL LECTURER - SATURDAY

Dr Ian Brown

Envoi Specialist Pathologists, Brisbane, QLD, Australia

SUNDAY MASTER CLASS - LUNG PATHOLOGY Professor Wendy Cooper

Tissue Pathology and Diagnostic Oncology, Royal Prince Alfred Hospital, Sydney, Australia

Meet the Experts sessions to continue by popular demand!

Gastrointestinal, Cytology, Digital and Bone & Soft Tissue Pathology Meet & chat with the Keynote Speakers and other experts!

New for 2025!

Sunday afternoon Short Courses aimed at Pathologists on Gynaecological, Gastrointestinal & Haematolymphoid pathology & Dermatopathology + Boot Camps for Registrars on Cytology, Small Biopsy Renal & Liver

May 30th - June 1st, 2025

International Convention Centre, Sydney, NSW, Australia

The Australasian Division of the International Academy of Pathology is dedicated to fostering education, research and to advance knowledge in pathology.

within the region with 450+ registrants every year. The event is dynamic and inspiring, including a fantastic mix of formal lectures, symposia, oral workshops and poster presentations plus a variety of exhibits - all covering a wide spectrum of topics.

The conference aims to provide attendees with updates, on recent research results and knowledge to enhance their day-to-day practice of pathology and enable them to tackle challenges ahead.

Topics

- **Breast Pathology**
- Dermatopathology
- Digital & Quantitative Pathology
- **Education in Pathology**
- **Endocrine Pathology**
- Cytology
- Gastrointestinal Pathology
- Gynaecological Pathology
- Head & Neck Pathology
- Liver & Pancreas Pathology (In association with AGPS)
- Lung Pathology
- Lymphoma Pathology
- Neuropathology
- Molecular Pathology
- Ophthalmic Pathology
- Pacific Island Forum
- Paediatric & Perinatal Pathology
- Renal Pathology
- Special Session (Transplant Pathology)
- **Urological Pathology**

Sponsors at the time of Publication

SILVER EXHIBITOR



BIOSYSTEMS

BRONZE EXHIBITORS













Knowledge and passion



POSTER ZONE SPONSOR



The IAP Australasian Division would like to thank our valuable Sponsors and Exhibitors

Keynote Speakers



GASTROINTESTINAL (UPPER) Professor Gregory Y. Lauwers

Senior Member in Anatomic Pathology at Moffitt Cancer Centre, and Director of Gastrointestinal Pathology, Professor of Oncologic Sciences, Pathology and Cell Biology at the University of South Florida, USA

Dr. Gregory Lauwers is a Senior Member in Anatomic Pathology at Moffitt Cancer Center and Professor in the Departments of Oncologic Sciences and Pathology and Cell Biology at the University of South Florida.

Dr. Lauwers received his MD from the University of Paris, France. He completed a Surgical Pathology Residency at Lenox Hill Hospital, New York, NY and a Fellowship in Oncologic Pathology at Memorial Sloan-Kettering Cancer Center, where he also served as Chief Fellow. Following his Fellowship, Dr. Lauwers served successively in the Department of Pathology at the University of Florida; in the Department of Department of Pathology at Massachusetts General Hospital (Harvard Medical School) and in the Department of Pathology at the University of California San Francisco.

Dr. Lauwers has published over 400 peer-reviewed articles, editorials, reviews, and book chapters, and is coauthor of several textbooks, including the 5th and 6th editions of Morson and Dawson's Gastrointestinal Pathology: "Advances in Surgical Pathology: Gastric Cancer" and recently "Gastrointestinal Pathology: Correlative Endoscopic and Histologic Assessment."

Dr. Lauwers serves on the editorial boards of several journals. He also contributed to the WHO Classification of Tumours of the Digestive System, 4th and 5th edition (2010 and 2019) and currently serves on the Expert Members Committee for the forthcoming 6th edition.

Dr. Lauwers' areas of clinical focus include luminal malignancies of the gut (particularly esophageal and gastric adenocarcinoma).



CYTOPATHOLOGY & PATHOLOGY EDUCATION A/Professor Min En Nga

Associate Professor, Department of Pathology, Yong Loo Lin School of Medicine, National University of Singapore, and

Senior Consultant, Department of Pathology, National University Hospital, Singapore

A/Prof Nga obtained Histopathology Fellowships from both the Royal College of Pathologists of Australasia and the United Kingdom. Her area of subspecialty interest is Cytopathology. She is also a Fellow of the International Academy of Cytology, and completed her Cytology Fellowship at QEII Hospital in Western Australia, under the generous mentorship of Drs Felicity Frost and Gregory Sterrett.

A/Prof Nga is a council member of the Singapore Society of Cytology, and co-editor of their biannual newsletter, CytoPage. She is also a frequent speaker in local and international pathology conferences, and has been an invited keynote speaker conferences in Australia and India. Her particular areas of interest are in thyroid, lymph node and pancreatic cytology. She has authored a cytopathology book entitled Practical

Diagnostic Approaches In Non-Gynaecologic Cytology, which is published by Springer (2022). Also amongst her writing credits are coauthorship of a chapter in the WHO Classification of Tumours: Paediatric Tumours (Papillary thyroid carcinoma). In 2024, A/Prof Nga delivered a Short Course in the USCAP Annual Scientific Meeting in Baltimore, on the topic of lymph node cytology.

A/Prof Nga is a keen driver of innovation in education. She has created several online teaching resources including Pathweb, a comprehensive online learning resource with several thousand registrants from over 130 countries. She is also the creator of the Pathweb Teacher YouTube channel which has more than 20000 subscribers. In addition, her Cytopathology website, Cytoweb, is featured in the International Academy of Cytology website as an educational resource. In 2019, she was the recipient of the National University of Singapore Outstanding Educator Award.

Outside the clinical realm, A/Prof Nga has also been an elected fellow of the NUS Teaching Academy, in which she has helmed the Teachers Who Inspire team, producing videos of inspiring teachers from various faculties. Since 2023, she has also been a member of the University Teaching Excellence Committee (UTEC), which determines the recipients of the highest teaching honours in NUS.

In addition to her work in undergraduate teaching, A/Prof Nga is also keenly interested in the mentoring and training pathology residents. She has served as Core Faculty in the NUHS Pathology Residency programme since its inception.



DIGITAL & SALIVARY GLAND PATHOLOGY Professor Joaquín J. García

Professor of Laboratory Medicine and Pathology, Chair of Anatomic Pathology, Mayo Clinic Rochester, Rochester, Minnesota, USA

Dr. Joaquín J. García pursued undergraduate studies in Molecular & Cell Biology at the University of California Berkeley and attended medical school at Stanford University School of Medicine. Dr. García trained in Anatomic Pathology at University of California San Francisco, Oncologic and Molecular Pathology at Memorial Sloan-Kettering Cancer Center, and Head & Neck Pathology at University of Pittsburgh Medical Center. Dr. García is a Professor of Laboratory Medicine & Pathology and has a joint appointment in the Department of Clinical Anatomy at Mayo Clinic Alix School of Medicine. Dr. García has over 10 years of experience as Medical Director of the Histology Laboratory, Histology Technician Program, and School of Medicine Histology Course. Dr. García possesses expertise in head and neck, frozen section, and molecular pathology; he has published over 100 peer reviewed manuscripts and authored several book chapters and books. Dr. García is currently the Chair of Anatomic Pathology and the Digital Pathology Program at Mayo Clinic Rochester.

Speakers



VINCENT MCGOVERN MEMORIAL LECTURER - SATURDAY Dr lan Brown

Envoi Specialist Pathologists, Brisbane, QLD, Australia


lan S. Brown MBBS FRCPA received his medical degree from the University of Queensland and pursued specialty training in anatomical pathology at the Princess Alexandra Hospital in Brisbane, obtaining his fellowship from the Royal College of Pathologists of Australasia in 1999.

Dr Brown specialised in gastrointestinal pathology and is the managing director of Envoi Pathology, a specialist gastrointestinal pathology practice based in Brisbane. He has also been a visiting pathologist at Royal Brisbane and Women's Hospital since 2004.

Dr Brown has published more than 200 peer-reviewed articles and meeting abstracts. He has written 14 book chapters on gastrointestinal tract pathology, including chapters for Morson and Dawson's Gastrointestinal Pathology and Odze and Goldblum: Surgical Pathology of the GI Tract, Liver, Biliary Tract, and Pancreas. He authored two chapters for the 5th edition WHO Classification of Digestive System Tumours and co-edited,

with Professor Priyanthi Kumarasinghe, the textbook 'Endoscopic Biopsy Interpretation'. Dr Brown serves on the editorial board of Archives of Pathology and Laboratory Medicine and Histopathology and is an Associate Editor for Pathology. He was a co-founder of the Australasian Gastrointestinal Pathology Society.


His research interests focus on inflammatory conditions of the luminal gastrointestinal tract and early neoplasia of the large intestine. He has presented many invited lectures at national and international levels on these topics.



SUNDAY MASTER CLASS - LUNG PATHOLOGY **Professor Wendy Cooper**

Tissue Pathology and Diagnostic Oncology, Royal Prince Alfred Hospital, Sydney, Australia

Professor Wendy Cooper is a senior staff specialist pathologist in Tissue Pathology and Diagnostic Oncology at Royal Prince Alfred Hospital in Sydney and Anatomical Pathology Clinical Stream Lead for NSW Health Pathology. She has extensive experience in diagnostic and molecular pathology with special interest in thoracic pathology. She is a member of the Pathology Committee of the International Association for the Study of Lung Cancer, a standing editor of the 6th edition of the WHO classification of Tumours, a member of the Expert Panel for the international CAP/IASLC/AMP Lung Cancer Molecular Testing Guidelines and a member of the American Thoracic Society/European Respiratory Society task force developing the current Update of the International Multidisciplinary Classification of the Interstitial Pneumonias. She is Deputy Editor-in-Chief of the journal Pathology and has over 170 journal and book chapter publications.



Friday 30th May 2025

7:00 - 9:00 Registration - Parkside 1

7:30 - 8:30 Diversity in Pathology - Navigating stereotypes - Breakfast Meeting (registration required)

LOCATION	PYRMONT THEATRE	MEETING ROOMS C2.5 & C2.6	MEETING ROOM C2.1	MEETING ROOM C2.4	MEETING ROOM C2.2
9:00 - 10:45	ORELL CYTOLOGY CLUB Convenors – Siaw Ming Chai & Anita Muljono	DERMATOPATHOLOGY Convenor – Jennifer Kim	LIVER & PANCREAS (IN ASSOCIATION WITH AGPS) Convenors – Gregory Miller & Daniel Houghton	UROPATHOLOGY Convenor – Stephen Lee	MEET THE EXPERT: DIGITAL JOAQUIN GARCIA Co-ordinators - Melissa Holmes & Chris Douglas

10:45 - 11:15 Morning tea/coffee, trade exhibition - Parkside 1. Poster viewing area outside Pyrmont Theatre

LOCATION	PYRMONT THEATRE	MEETING ROOMS C2.5 & C2.6	MEETING ROOM C2.1	MEETING ROOM C2.4	MEETING ROOM C2.2
11:15 - 1:00	GASTROINTESTINAL PATHOLOGY (IN ASSOCIATION WITH AGPS) Convenors – Ben Allanson & Dilini Gunawardena	BONE & SOFT TISSUE PATHOLOGY Convenor – Daniel Wong	HEAD & NECK PATHOLOGY Convenor – Touraj Taheri	LUNG PATHOLOGY Convenors – Edwina Duhig & Sonja Klebe	MEET THE EXPERT: CYTOLOGY MIN EN NGA Co-ordinators - Siaw Ming Chai & Anita Muljono

1:00 - 2:00 Buffet lunch, trade exhibition - Parkside 1. Poster viewing area outside Pyrmont Theatre

LOCATION	PYRMONT THEATRE	MEETING ROOMS C2.5 & C2.6	MEETING ROOM C2.1	MEETING ROOM C2.4	MEETING ROOM C2.2
2:00 - 3:45	DIGITAL & QUANTITATIVE PATHOLOGY Convenor – Melissa Holmes	BREAST PATHOLOGY Convenor – Benjamin Dessauvagie	NEUROPATHOLOGY Convenors – Joanne Sy & Laveniya Satgunaseelan	RENAL PATHOLOGY Convenors – Jing Jing Li & Mitali Fadia	MEET THE EXPERT: GASTROINTESTINAL GREGORY LAUWERS Co-ordinators - Ben Allanson & Dilini Gunawardena

3:45 - 4:10 Afternoon tea/coffee, trade exhibition - Parkside 1. Poster viewing area outside Pyrmont Theatre

4:10 - 4:20	Certificates of Appreciation to departing Convenors Presented by Alfred Lam
4:20 - 5:20	PYRMONT THEATRE Plenary Lecture – Joaquin Garcia Scanning the room: Leveraging digital pathology to transform healthcare

5:20 - 5:30 Break

LOCATION	PYRMONT THEATRE	MEETING ROOM C2.1	MEETING ROOM C2.4	MEETING ROOM C2.2
5:30 - 7:15	SPECIAL SESSION - TRANSPLANT PATHOLOGY Convenor - Stephanie Lau	OPHTHALMIC PATHOLOGY Convenor – Min Li Huang	ENDOCRINE PATHOLOGY Convenor – John Turchini	MEET THE EXPERT: BONE & SOFT TISSUE Presenter - Alison Cheah

7:15 - 9:15 Cocktail Party - Parkside 1

Saturday 31st May 2025

7:00 Reg	jistration - Parkside 1				
7:30 - 8:45	Master Class – Joaquin Garcia Diagnostic salivary gland pathology: F	Master Class – Joaquin Garcia Diagnostic salivary gland pathology: Foundation to future			
9:00 - 9:05	Presidents Welcome - M Priyanth	i Kumarasinghe		PYRMONT THEATRE	
9:05 - 10:00	Lecture - Gregory Lauwers Gastric cancer — Unfolding new chapt	ters and significance for practicing p	pathologists	PYRMONT THEATRE	
LOCATION	PYRMONT THEATRE	MEETING ROOM C2.3		MEETING ROOM C2.1	
10:00 - 10:45	LECTURE - MICHAEL KEENEY (GUEST SPEAKER FROM MAYO CLINIC, USA) The Mayo Clinic frozen section practice: Past, present and future	GYNAECOLOGICAL PATHOLOGY Convenors – Rachael van der Griend 8 Emma Sturm	ı	MOLECULAR PATHOLOGY Convenor – Min Ru Qiu	
10:45 - 11	:15 Morning tea/coffee, trade exhibi	tion - Parkside 1. Poster viewing	g area outs	side Pyrmont Theatre	
LOCATION	PYRMONT THEATRE	MEETING ROOM C2.3		MEETING ROOM C2.1	
11:15 - 12:15	SLIDE SEMINAR - GREGORY LAUWERS	GYNAECOLOGICAL PATHOLOGY CONT. Convenors – Rachael van der Griend 8 Emma Sturm	·	MOLECULAR PATHOLOGY CONT. Convenor – Min Ru Qiu	
12:15 - 1:00	Vincent McGovern Memorial Lect Pathology is gross	Vincent McGovern Memorial Lecturer – Ian Brown Pathology is gross			
1:00 - 1:10	Vincent McGovern Memorial Awar	d - Presentation		PYRMONT THEATRE	
1:10 - 2:30	Buffet lunch, trade exhibition - Pa	rkside 1. Poster viewing area ou	tside Pyrm	ont Theatre	
2:30 - 2:40	Distinguished Pathologist Award	presented by M Priyanthi Kuma	rasinghe	PYRMONT THEATRE	
2:40 - 3:40	Lecture - Gregory Lauwers Gastric bumps and lumps: A road map	o for their evaluation and diagnosis		PYRMONT THEATRE	
LOCATION	PYRMONT THEATRE	MEETING ROOM C2.3	MEETING R	00M C2.1	
3:40 - 4:25	SLIDE SEMINAR CONT GREGORY LAUWERS	EDUCATION IN PATHOLOGY Convenor – John Nicholls	LYMPHOMA Convenors -	Penny McKelvie & Kenneth Lee	
4:25 - 4:55 Afternoon tea/coffee, trade exhibition - Parkside 1. Poster viewing area outside Pyrmont Theatre					
LOCATION	PYRMONT THEATRE	MEETING ROOM C2.3	MEETING R	00M C2.1	
4:55 - 5:55		EDUCATION IN PATHOLOGY CONT. Convenor – John Nicholls	LYMPHOMA (Convenors -	CONT. Penny McKelvie & Kenneth Lee	
5:55 - 6:55	Lecture - Min En Nga The Cyto Path: The game is afoot!			PYRMONT THEATRE	
6:55 - 7:25	Slide Seminar - Min En Nga FNA Casebook: Head and neck and de	ep-seated EUS-FNA cases		PYRMONT THEATRE	

Program

Sunday 1st June 2025

7:00 Registration - Parkside 1

7:30 - 8:45	Master Class – Wendy Cooper Organising your interstitial pneumonias and learning to love interstitial lung disease!	PYRMONT THEATRE
9:00 - 10:00	Lecture - Min En Nga The Pathology Teacher: From the lab to the web	PYRMONT THEATRE

10:00 - 10:30 Morning tea/coffee, trade exhibition - Parkside 1. Poster viewing area outside Pyrmont Theatre

LOCATION	PYRMONT THEATRE	MEETING ROOM C2.3	MEETING ROOM C2.1
10:30 - 11:15	SLIDE SEMINAR CONT MIN EN NGA FNA Casebook: Head and neck and deep-seated EUS-FNA cases	PAEDIATRIC & PERINATAL PATHOLOGY Convenor – Magreet Strauss	PACIFIC ISLAND FORUM Chairs - Mrudula Krishnaswamy & Deborah Smith
11:15 - 11:25	Abstract Awards presented by Ian Brown AGPS Awards presented by Duncan McLeod		PYRMONT THEATRE
11:25 - 11:55	Annual General Meeting		PYRMONT THEATRE

LOCATION	PYRMONT THEATRE	MEETING ROOM C2.3	MEETING ROOM C2.1
11:55 - 12:55	SLIDE SEMINAR CONT MIN EN NGA FNA Casebook: Head and neck and deep-seated EUS-FNA cases	PAEDIATRIC & PERINATAL PATHOLOGY CONT. Convenor – Magreet Strauss	PACIFIC ISLAND FORUM CONT. Chairs - Mrudula Krishnaswamy & Deborah Smith

12:55 - 1:55 Buffet lunch, trade exhibition - Parkside 1. Poster viewing area outside Pyrmont Theatre

LOCATION	PYRMONT THEATRE	MEETING ROOM C2.3	MEETING ROOM C2.1
1:55 - 3:25	BOOT CAMP - CYTOLOGY FOR EXAM PREPARATION - TEST AND TEACH Co-ordinators - Elizabeth Salisbury & TBA	SHORT COURSE - PROBLEMS AND SOLUTIONS IN MELANOCYTIC PATHOLOGY Presenters - Benjamin Wood & Blake O'Brien	SHORT COURSE - CHALLENGING LESIONS ON ENDOMETRIAL BIOPSY Presenters - Lyndal Anderson & Rachael van der Griend

3:25 - 3:40 Short Coffee/Tea Break

LOCATION	PYRMONT THEATRE	MEETING ROOM C2.3	MEETING ROOM C2.1
3:40 - 5:10	BOOT CAMP - RENAL, LIVER AND SMALL BIOPSY EXAM Co-ordinators - Cindy Yanling Yang & Catriona McKenzie	SHORT COURSE - SERRATED LESIONS OF THE LARGE BOWEL - DIAGNOSTIC CRITERIA AND CLINICAL IMPLICATIONS Presenters - Christophe Rosty & Mark Bettington	SHORT COURSE - LYMPHOMAS AND HISTIOCYTIC NEOPLASMS: TIPS AND TRAPS Presenters - Chris Van Vliet, Kenneth Lee & King Tan

5:15 Session Closes

^{*}Program is subject to change at the discretion of the Executive Committee.

General Information

Car Parking

Undercover parking will be available in the ICC Sydney Parking Station. Charges will apply to the delegates.

Poster Zone

Sponsored by AstraZeneca

AstraZeneca

A poster display will be held during the meeting outside the Pyrmont Theatre on Level 2 of the Convention Centre.

Abstract submissions open mid-December and should be submitted online on the meeting website: https://iap-aus-conference.org.au/ abstract-submission-for-the-49th-annualscientific-meeting-of-the-australasian-divisionof-the-iap/

Accepted abstracts will be published in an online issue of Histopathology journal. Prizes will be awarded in each of the two abstract categories (Pathologist category and Registrar category) for the best abstracts and commendations will also be made.

Please note that the closing date for online abstract submission is 7th of March 2025.

Poster/Abstract Convenor

Ian Brown Envoi Specialist Pathologists, Brisbane, OLD. Australia

Certificate of Attendance

A Certificate of Attendance will be emailed to all delegates.

Cocktail Party

No formal dress code required.

The Cocktail Party will be held in the Parkside 1 on level 2 of the International Convention Centre, Sydney.

Entry to the Cocktail Party at 7.15 pm on Friday is included in the 3-day registration fee. All other registrations need to purchase a ticket.

Additional tickets for non-registered guests may be ordered on the attached registration form.

Payments

We accept only Credit cards. Cards accepted are Visa & MasterCard.

Conference Filming and Photography

By registering for this conference, attendees consent to being filmed or photographed as members of the audience which may be used for our marketing or promotional purposes.

Registration Terms & Conditions

National and International All fees guoted in the form are in Australian Dollars only and must accompany the registration form.

Registrations

Online registrations will remain open until Wednesday the 28th of May 2025 until 5pm, after which only onsite registrations will be accepted. These will attract an additional administration charge of \$33.00.

No email applications will be accepted after the 23rd of May as the IAP staff will be busy organising the event.

Registration Cancellations

No registration cancellations will be considered unless made in writing to the IAP office.

Registration cancellations can only be made until 9th of May 2025 and these cancellations will incur a \$55 cancellation fee. NO REFUNDS will be made after this date.

As an alternative to cancellation, registrations can be transferred to another person without penalty. IAP must be advised in writing of any transfers no later than 9th of May 2025.

Language

English – no translation facilities available.

Accommodation

The IAP will not be offering accommodation booking services for this Scientific Meeting.

Please click on the link for accommodation near ICC Sydney: https://iccsydney.com.au/visitors/ staving-in-sydney/

Acknowledgements

Invited Keynote Speakers

Professor Gregory Y. Lauwers

Senior Member in Anatomic Pathology at Moffitt Cancer Centre. Director of Gastrointestinal Pathology, Professor of Oncologic Sciences, Pathology and Cell Biology at the University of South Florida, USA

A/Professor Min En Nga

Associate Professor, Department of Pathology, Yong Loo Lin School of Medicine, National University of Singapore and Senior Consultant, Department of Pathology, National University

Professor Joaquín J. García

Hospital, Singapore

Professor of Laboratory Medicine and Pathology, Chair of Anatomic Pathology, Mayo Clinic Rochester, Rochester, Minnesota, USA

Master Class Presenters

Professor Joaquín J. García

Professor of Laboratory Medicine and Pathology, Chair of Anatomic Pathology, Mayo Clinic Rochester, Rochester, Minnesota, USA

Professor Wendy Cooper

Tissue Pathology and Diagnostic Oncology, Royal Prince Alfred Hospital, Sydney, Australia

Vincent McGovern Memorial Lecturer

Dr Ian Brown

Envoi Specialist Pathologists, Brisbane, QLD, Australia

Convenors

Bone & Soft Tissue Pathology

Daniel Wong

Breast Pathology

Benjamin Dessauvagie

Dermatopathology

Jennifer Kim

Digital & Quantitative Pathology

Melissa Holmes

Education in Pathology

John Nicholls

Endocrine Pathology

John Turchini

Gastrointestinal Pathology

Ben Allanson & Dilini Gunawardena

Gynaecological Pathology

Rachael van der Griend & Emma Sturm

Head & Neck Pathology

Touraj Taheri

Liver Pathology

Gregory Miller & Daniel Houghton

Lung Pathology

Edwina Duhig & Sonja Klebe

Lymphoma Pathology

Penelope McKelvie & Kenneth Lee

Molecular Pathology

Min Ru Qiu

Neuropathology

Joanne Sy & Laveniya Satgunaseelan

Special Session - Transplant **Pathology**

Stephanie Lau

Ophthalmic Pathology

Min Li Huang

Orell Cytology Club

Siaw Ming Chai & Anita Muljono

Paediatric & Perinatal Pathology

Magreet Strauss

Renal Pathology

Jing Jing Li & Mitali Fadia

Uropathology

Stephen Lee

Meet the Expert - Digital Joaquin Garcia

Co-ordinators - Melissa Holmes & Chris Douglas

Meet the Expert - Cytology Min En Nga

Co-ordinators - Siaw Ming Chai & Anita Muljono

Meet the Expert -Gastrointestinal **Gregory Lauwers**

Co-ordinators - Ben Allanson & Dilini Gunawardena

Meet the Expert - Bone & Soft Tissue Pathology

Presenter - Alison Cheah

Pacific Island Forum

Chairs - Mrudula Krishnaswamy & Deborah Smith

Diversity in Pathology -Navigating stereotypes -**Breakfast Meeting**

Catriona McKenzie, Caroline Cooper & Wendy Cooper

Poster/Abstract Convenor

Ian Brown

Envoi Special Pathologists, Brisbane, QLD. Australia

Executive Committee (Australasian IAP)

President

M Priyanthi Kumarasinghe

PathWest Laboratory Medicine, University of Western Australia & Curtin University, Perth, Western Australia

Secretary **Alfred Lam**

Griffith University and Pathology, Queensland, Gold Coast, QLD, Australia

Treasurer Andrew Dettrick

Sunshine Coast University Hospital, QLD, Australia

President Elect Catriona McKenzie

Tissue Pathology and Diagnostic Oncology Royal Prince Alfred Hospital, & University of Sydney, NSW, Australia

Past President Fiona Maclean

Douglass Hanly Moir, Macquarie Park & Franklin. ai, Sydney, NSW, Australia

Director (IAP Central Executive Council Representative) **Gelareh Farshid**

SA Pathology, Royal Adelaide Hospital, BreastScreen SA & The University of Adelaide, SA, Australia

IAP Australasia Secretariat and Meeting Organisers

Uma Subramanian & Debbie Suann

Australasian Division of the International Academy of Pathology

Australasian Division of the International Academy of Pathology

PO Box 74, Cherrybrook, NSW, Australia

Tel: (+61) 2 9894 6811

Website: www.iap-aus.org.au Email: info@iap-aus.org.au

Registration Form

Please print clearly and retain a copy for your own records.

Please return this form to: Australasian Division of the International Academy of Pathology Ltd. PO Box 74, Cherrybrook, NSW 2126 Australia or Email: info@iap-aus.org.au

On the other hand, you can register online at https://iapaus.eventsair.com/asm2025/online-reg25

Note: Online registrations will remain open until 5.00 PM on Wednesday the 28th of May 2025. No email applications will be accepted after 23rd of May as the IAP staff will be busy in organising the event.

No registration cancellations will be considered unless made in writing to the IAP office. Registration cancellations can only be made until 9th of May 2025 and these cancellations will incur a \$55 cancellation fee. NO REFUNDS will be made after this date.

(A) DELEGATE DETAILS

Title		Given Name	
Surname			
Workplace			
Postal Address			
Suburb			
State		Postcode	Country
Work Telephone	()		Mobile
Email			

(B) REGISTRATION FEES

EARLY BIRD (on or before April 18 th , 2025)	Please tick the relevant box	(Financial)	NON-MEMBER	REGISTRAR (IAP Financial member)	REGISTRAR (Non-member)
One Day Registration	Friday Saturday Sunday	\$489 ()	\$798 ()	\$363 ()	\$545 ()
Two Day Registration	Friday + Saturday Friday + Sunday Saturday + Sunday	\$880 ()	\$1,228 ()	\$559 ()	\$754 ()
Three Day Registration		\$1,132 ()	\$1,383 ()	\$732 ()	\$943 ()
FULL FEE (from April 19 th , 2025)	Please tick the relevant box	(Financial)	NON-MEMBER	REGISTRAR (IAP Financial member)	REGISTRAR (Non-member)
One Day Registration	Friday Saturday Sunday	\$629 ()	\$865 ()	\$426 ()	\$622 ()
Two Day Registration	Friday + Saturday Friday + Sunday Saturday + Sunday	\$1,069 ()	\$1,384 ()	\$663 ()	\$874 ()
Three Day Registration		\$1,307 ()	\$1,493 ()	\$882 ()	\$1,082 ()
		Ψ1,001 ()	Ψ1,100 ()	\$552 ()	+-/ (/

Registration amount:

Registration Form

(C) WELCOME COCKTAIL PARTY Date: May 30 th , 2025 Time: 7:15 - 9:15pm IMPORTANT NOTE: Cocktail Party Ticket is inclusive in the 3 DAY REGISTRATION only. Other registrants wishing to attend need to purchase a ticket.										
Cocktail Party Ticket (for delegates who have registered for all the 3 days) 3 Day Registrants - Please tick if you are planning to attend the Cocktail Party Yes No										
-	Cocktail Party Ticket (for delegates who have registered for 1 day and 2 days) Cocktail Party Ticket Purchase for Delegates (\$141.00) Yes No									
	(for additional guests tail Party Ticket Purc	Yes	No	Number of guests:						
(D) DIETARY F	REQUIREMENTS									
Vegetarian	Allergy	Coeliac	Diabetic	Other						
Please list any o	other details:									
A receipt of payr July 2025 – July 2025 –	(E) 2025–2026 MEMBERSHIP RENEWAL (for existing Members only) Would you like to pay for the upcoming July 2025 – June 2026 membership subscription? A receipt of payment will be sent to you for this payment in due course. July 2025 – June 2026 Subscription payment for Australian Members \$206.00 July 2025 – June 2026 Subscription payment for Overseas Members \$187.00 No, I do not want to renew my membership subscription with this meeting registration.									
(F) NEW MEMBER APPLICATION FORM (for new Members only) When you apply to become a member of the IAP you can take advantage of the member discount registration fee. Application fee to become an IAP member are as follows: Australian residents - \$198.00 (inc 10% GST) Overseas residents - \$180.00 only If you would like to become a member of the IAP please complete and submit the attached New Member Application Form along with this completed Registration Form to Australasian Division of the International Academy of Pathology, PO Box 74, Cherrybrook, NSW 2126. Email: info@iap-aus.org.au										
Section B – Reg Section C – Add Section E – Mem Section F – New	(all prices GST inclusive istration Fees: itional Friday Cocktail abership Renewal (July Members Application of the control of	Party Tickets: 2025 - June 202 Fee		(er card	GRAND TO	\$ \$ \$ \$ TAL\$				
Card Number	Joint His Ground Gard 101	my grana total		ry Date	/	CCV				
Name on Card			ZAPI	., _ 4.0	,	301				
Date	/	/	Sign	ature						

Questionnaire

Your responses will assist us with the future planning of our scientific meetings.

Future Venue Survey

Please tick your choice of venues from the below list for our future Annual Scientific **Meetings:**

Perth Convention and Exhibition Centre

What sessions are you planning to attend at the 2025 Annual **Scientific Meeting?**

ne

\bigcup	Bone & Soft Hissue Pathology	Lymphoma Pathology
	Breast Pathology	Meet the Experts
	Dermatopathology	Molecular Pathology
	Digital & Quantitative Pathology	Neuropathology
	Education in Pathology	Ophthalmic Pathology
	Endocrine Pathology	Pacific Island Forum
	Cytology	Paediatric & Perinatal Pathology
	Gastrointestinal Pathology	Renal Pathology
	Gynaecological Pathology	Urological Pathology
	Head & Neck Pathology	Special Session - Transplant Pathology
	Liver & Pancreas Pathology	Short Courses
	Lung Pathology	Boot Camps

Please return this form, along with your Registration or New Member Application form, to: Australasian Division of the International Academy of Pathology Ltd. PO Box 74, Cherrybrook, NSW 2126 Australia or Email: info@iap-aus.org.au

New Member Application - Tax Invoice

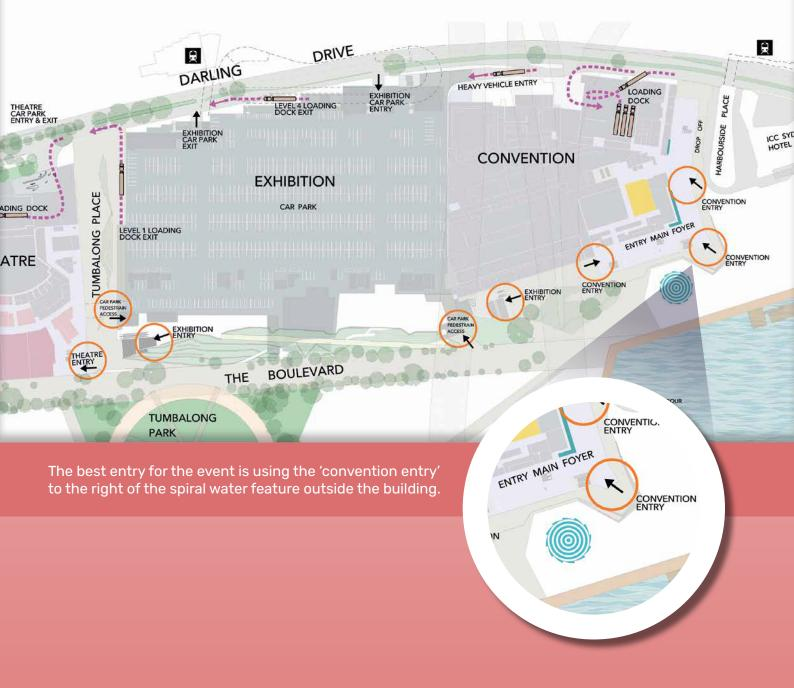
Australasian Division of the International Academy of Pathology Limited. ABN: 73 008 593 815

PO Box 74, Cherrybrook, NSW 2126 Australia Tel: (+61) 2 9894 6811 Email: info@iap-aus.org.au

www.iap-aus.org.au



DETAILS										
Title	Surname									
Given names										
Address 1										
Address 2										
State			Posto	ode		Count	ry			
Telephone	Work () Home				≘ ()					
Mobile	()			Email						
Qualifications (Please list you	ır Medical/Pathol	ogy experienc	e below)						
Qualification		Year Completed	t	To be	e completed in year		Name of	Institution		
Currently Wor	king (orgar	nisation)								
Pathology Exp	perience:	Years in train	ning		Y	ears in p	oractice			
MEMBERSH Please tick the rel				ION F	EES					
1. Regular Mo	embership)		1A Reg	gular Membership for A	ustralian	residents	s. (inc GST)	\$198	
Be a qualified Anatomical Pathologist (with FRCPA or equivalent qualifications) and have had at least 5 years' experience in Pathology. 1b. Registrar Membership Be in a training programme in pathology (as an RCPA registered registrar/trainee) 2. Associate Membership You can register as an Associate Member with our division if you fit into one of the following criteria below:		1A Regular Membership for overseas residents (excl. GST) \$180								
			1B Registrar Membership for Australian residents. (inc GST)							
		RCPA	1B Registrar Membership for overseas residents (excl. GST)					\$198 \$180		
			2A Associate Membership for Australian residents. (inc GST)							
		2A Associate Membership for Australian residents. (inc GST) 2B Associate Membership for overseas residents (excl. GST)								
please tick whiche	ck whichever apply.		Pathologist in training in training centres not recognise							
		nedical Science				_			-	
Medical r					vant medical specialiti t entitled to vote nor be eli			thologist outs		raiasia
(, bootiete membe		3 to notice or ge.				6.010 10 110		o a member or a	ie Boai ay	
PAYMENT	Master	r card	VISA							
Name on Card										
Card Number					Expiry Da	ate	/	CCV	,	
Amount \$				Caro	dholder Signature					
A							Date !		,	
Applicant's S	ignature						Dated	1	/	





Australasian Division of the International Academy of Pathology Limited.

ABN: 73 008 593 815

Details provided in this document are for information only and are expressly excluded from all and any legal document. To the best of the knowledge and information of the IAP and information of the IAP and representatives, all facts, information and figures contained in this document and attachments are true and accurate at the time of issue. The IAP reserves the right to make any changes to topics, contents and presenters as it may deem necessary without prior notice and disclaims to the fullest extent permitted by law, all and any liability to any person, persons or organisation directly or indirectly.